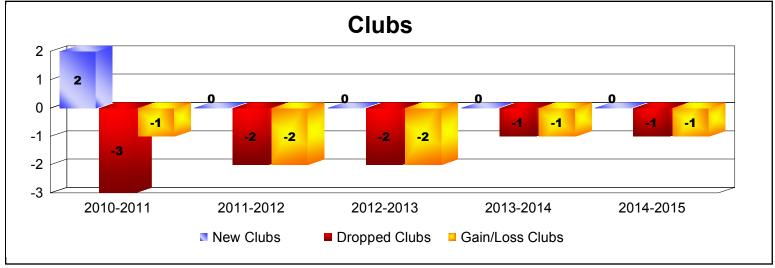
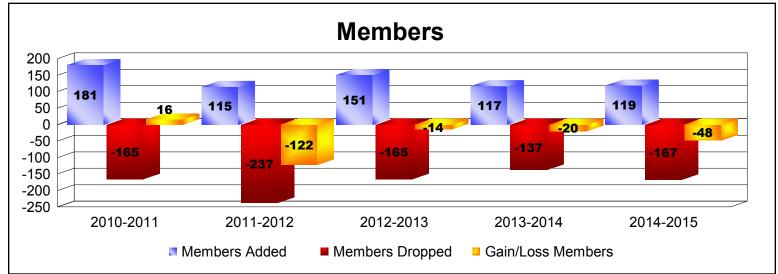
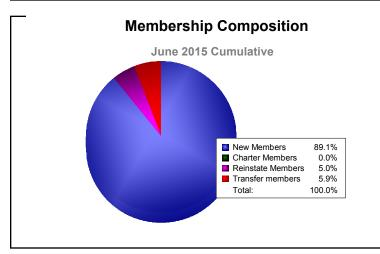
District 15

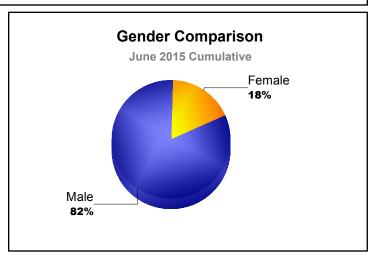
As of June 2015 Cumulative

Year	New Clubs	Dropped Clubs	Gain/ Loss Clubs	New Members	Charter Members	Reinstate Members	Transfer Members	Total Member Added	Total Members Dropped	Gain/ Loss Members
2010-2011	2	-3	-1	99	53	9	20	181	-165	16
2011-2012	0	-2	-2	94	0	16	5	115	-237	-122
2012-2013	0	-2	-2	123	0	7	21	151	-165	-14
2013-2014	0	-1	-1	102	0	9	6	117	-137	-20
2014-2015	0	-1	-1	106	0	6	7	119	-167	-48
Average	0	-2	-1	105	11	9	12	137	-174	-38









MBR0065 Page 1 of 1 7/23/2015 9:07:39AM